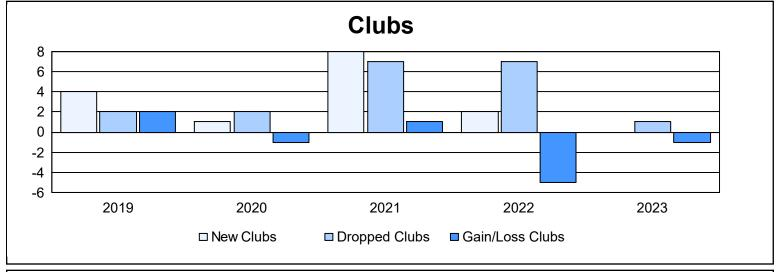
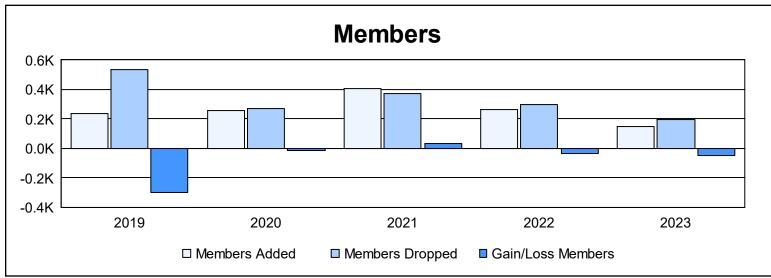
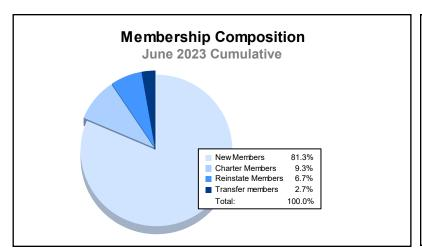
District B 7

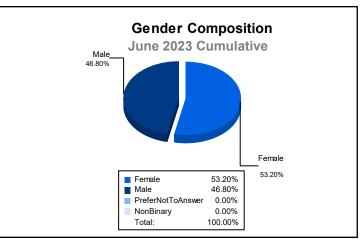
As of June 2023 Cumulative

Year	New Clubs	Dropped Clubs	Gain/ Loss Clubs	New Members	Charter Members	Reinstate Members	Transfer Members	Total Member Added	Total Members Dropped	Gain/ Loss Members
2018-2019	4	2	2	106	109	11	11	237	533	-296
2019-2020	1	2	-1	171	49	15	19	254	268	-14
2020-2021	8	7	1	208	169	18	10	405	369	36
2021-2022	2	7	-5	197	50	8	8	263	295	-32
2022-2023	0	1	-1	122	14	10	4	150	197	-47
Average	3	4	-1	161	78	12	10	262	332	-71









MBR0065 Page 2 of 2 5/10/2024 0:27:19PM